



Sysmac Family Brochure

Integrated Machine Automation Control



Sysmac Family Brochure

One complete machine automation solution integrates Logic, Motion, Vision, Safety, Robotics, Sensing, and Enterprise. The Sysmac family of products continues to grow, while remaining true to its roots as One Controller, with One Connection, programmed using One Software.



NX/NJ-Series

- One CPU for Logic, Motion, Vision, Safety, Robot, Database Connectivity, and Semiconductor Communication
- Scalable motion control: CPUs for 0, 2, 4, 8, 16, 32, 64, 128, and 256 axes
- One event log for controller, field devices, and network
- Selectable cycle times: .125/.25/.5/1/2/4/8 ms
- Centralized variable database
- EtherCAT and EtherNet/IP ports embedded
- Project encryption to serial number
- Scalable application size: CPUs for 64, 192, or 512 EtherCAT nodes
- NJ CPUs support most CJ-series I/O units





P. 4

Network I/O



NX I/O & Safety

P. 12

NX-Series

- Over 70 models of I/O units including position interface, temperature inputs and integrated safety
- High-speed I/O units synchronized with the EtherCAT cycle
- NX Bus technology provides deterministic I/O response with nanosecond
- Flexible system lets you freely mix safety controller and safety I/O units with standard NX I/O
- Automatic backup/restore of all I/O unit parameters
- Detachable terminal blocks with screwless cage clamps
- Safety Function Blocks conforming to IEC 61131-3 standard programming
- PLCopen Function Blocks for safety

Visualization



P. 16

NA-Series

- Widescreen format: 7, 9, 12, and 15 inch
- Sysmac Studio integration and variable sharing
- USB Host & Slave, Dual Ethernet, Serial, and SD/SDHC
- Extensive Vector Graphics Library
- Word, Excel, PDF, and Video Playback
- VB.Net customization



G5 servo drive

- High-response frequency of 2 kHz
- Built-in safety conforming ISO13849-1 Performance Level d
- High accuracy provided by 20 bit encoder
- Advanced vibration suppression functions



G5 servo motor

- Power range from 50 W to 15 kW
- IP67 protection
- Low cogging torque



Linear Servo

- Ironless and iron-core motor types
- 3rd Party linear and rotary motor control
- Safety conforming ISO13849-1 PL-d
- High-response frequency of 2 kHz
- Real time auto-tuning
- Advanced tuning algorithms (vibration suppression, velocity and torque feedforward, friction compensation, disturbance observer)





MX2 V1

- Power range up to 15 kW
- Torque control in open loop
- 200% starting torque
- Dual rated VT 120%/1 min and CT 150%/1 min
- Drive Programming



RX V1

- Power range up to 132 kW
- Sensor-less and closed-loop vector control
- High starting torque in open-loop (200% at 0.3 Hz)
- Full torque at 0 Hz in closed-loop
- Dual rated VT 120%/1 min and CT 150%/1 min
- Drive Programming

P. 20



FQ-M Series and FH Series **Vision Solutions**

- Designed for High Speed Motion Interface
- Fast and powerful Object Recognition
- Network Connectivity allows ease of I/O mapping
- Smart Calibration provides simple coordinate interface
- Vision Sensor provides compact solution
- Vision System includes quad core processing for inspection advantage



ZW Measurement Sensor

- Compact and lighter weight fiber displacement sensor
- Stable measurements for any material with same mounting position
- Robust sensor head structure



N-Smart Sensors

E3NX-FA Fiber Sensors

• One amplifier with over 300 compatible fiber head options

E3NC-L Compact Laser Sensors

• 2 types of heads are available for long distance or small spot detection

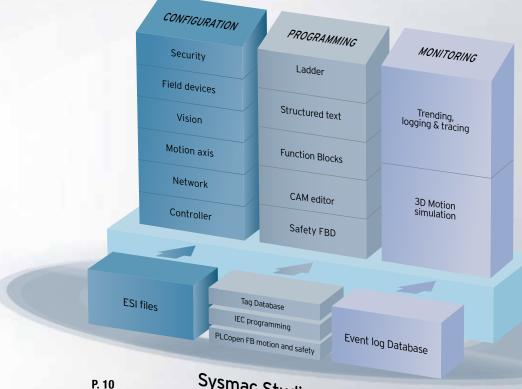
E3NC-S Ultra-compact CMOS Laser Sensors

• Stable detection of glossy and matte-black workpieces with the industry's smallest sensor head*

P. 22

P. 26

*Based on February 2013 OMRON investigation



One Controller

Logic, Motion, Vision, and Safety in one

One controller through one connection and one software is how we define the Sysmac automation platform. The Sysmac Machine Automation Controller (MAC) is a single robust Controller that integrates PLC logic, Motion control, Vision processing, Safety function blocks, Robot kinematics, and Database connectivity. This unique architecture drastically reduces machine tact time, and programming complexity, improving performance and speeding development.

Machine control

- Complete integration of Logic, Motion, Vision and Safety
- Synchronous control of all machine network devices
- Primary periodic and Event Tasks with Task execution time monitor
- Modular systems by enabling/disabling EtherCAT Nodes
- · Project revision handling with roll-back/roll-forward

System robustness

- One event log for controller, field devices and networks
- Complete RAS functions: Transmission frame error check, timeout, bus diagnosis, Watchdog (WDT), memory check, and topology check, etc.

FailSafe Design

Avoid equipment damage with managed shutdown and fast boot-up

Maintenance Friendly

Connect via USB, Ethernet, or SD card for troubleshooting and project upload/download



Motion control

- Up to 64 axis control
- Single axis moves and multi-axis interpolation
- Selectable Primary Cycle Time: 125µs, 250µs to 8ms (in 250µs increments)
- Electronic gearing and camming synchronization
- On-the-fly electronic CAM changes
- Full control of axes group position, linear and circular interpolation
- Control of up to 8 Delta robots in 2 or 4 Delta robots in 1 ms
- Integrated robotics FB library for Delta-3 control

Lock-Down Security

Protect intellectual property with serial number specific project encryption



Optimized for industrial environments and a Realtime Operating System (OS)

Hardware design

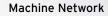
- Architecture based on Intel® Atom™ Processor
- The most compact controller in its class
- Built-in USB port and SD card slot
- Fan-less cooling (NJ-series CPUs)



- CIP protocol
- DB_Connection FB's: SQL Client

TCP/IP, FTP, NTP, SNMP





- Servos
- Inverters
- Robotics
- Vision systems
- Distributed I/O
- Measurement Sensors



- Battery backup for variable memory
- IEC 61131-3 standard Ladder, Structured Text, and Inline ST
- PLCopen Function Blocks for Motion Control



No. 0041 ST 12.06.2012

Datatypes supported: 17 of 26



Unit type

CPU Series	CPU Type	Program capacity	Local I/O Expansion	Total I/O Capacity	Cycle Time	EtherCAT Slaves	Motion axes	Cam Tables	Special Functions
NJ-Series	NJ101	ЗМВ	2,560 points using CJ I/O	8,960 with NX I/O	1/2/4 ms	64	-	160	<none></none>
							2		
	NJ301	5MB		66,560 with NX I/O	.5/1/2/4 ms	192	4		
							8		
							16	640	SQL / Semi / Robot
	NJ501	20MB					32		SQL / Robot
							64		SQL / Robot
NX-Series	NX701	80MB	*Future capability with NX I/O	64,000 with NX I/O	.125/.25/.5/ 1/2/4/8 ms	512	128		<none></none>
							256		

One Connection

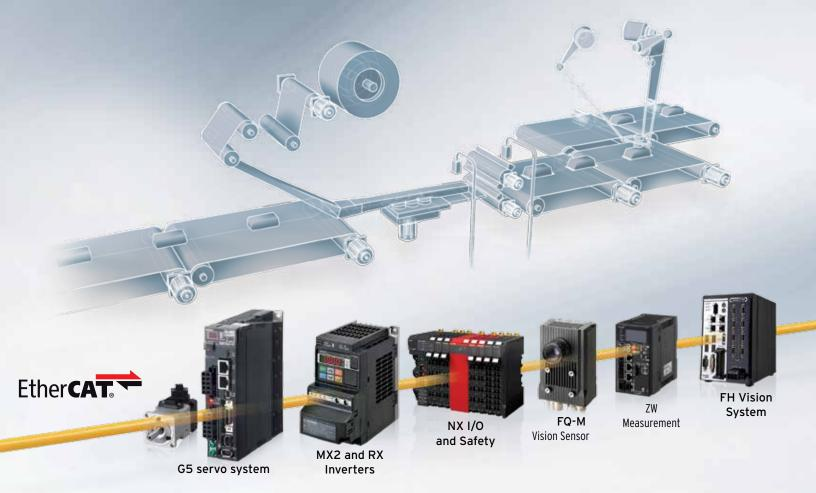
Ethernet for Enterprise and Machine Networking

Through Ethernet, the Sysmac Machine Automation Controller (MAC) connects to both Enterprise and Machine level devices. With the built-in EtherNet/IP port, access the machine HMI, programming software, other machines, or databases. The EtherCAT machine network allows real-time control of devices such as I/O, Servos, Inverters, Vision and Smart Sensors.



Built-In EtherNet/IP:

- » EtherNet/IP for peer to peer communications
- » SQL Client for fast data read and write to SQL servers
- » FTP Server for access to SD card on CPU
- » TCP/IP and UDP/IP Socket Services
- » NTP clock synchronizing
- » SNMP Simple Network Management Protocol



EtherCAT: the optimal machine network

- » Selectable Maximum Nodes: 64, 192, 512
- » Fastest in class machine network on the market
- » Noise immunity to stringent Omron standards
- » Embedded in Omron servo drive, inverter, safety, vision sensor and I/O
- » Uses standard STP Ethernet cable with RJ45 connectors

Integrated Machine Safety

- » FSoE FailSafe over EtherCAT
- » Flexible system configuration with distributed safety I/O
- » Single variable database includes Safety I/O
- » PLCopen Function Blocks for Safety programming





Sysmac Studio

SQL-Database















EtherCAT

The optimal machine network

EtherCAT is the fastest industrial network for machine automation, connecting to I/O, servos, inverters, vision and smart sensors. It is Ethernet-based, fast, deterministic and highly efficient in terms of data transmission. All EtherCAT slave devices have dual ports, enabling line topology without extra hardware like switches, hubs, or routers.

Key features

- High synchronisation accuracy using a distributed clock mechanism.
- Fastest in class network on the market with 100 μs refresh time and less than 1 μs jitter
- Easy setup with automatic address assignment for nodes
- Standard Ethernet cables and connectors
- FSoE FailSafe over EtherCAT



EtherCAT is Industrial Ethernet

The EtherCAT Telegram is contained in the Ethernet Data section of the IEEE 802.3 Ethernet frame. The frame travels through the media at 100 Mbps in full duplex mode.

FailSafe over EtherCAT (FSoE)

Seamless integration of the safety into machine automation. The FSoE frame is included in the EtherCAT process data. This system provides a flexible solution with distributed safety I/O.



Distributed clocks

The EtherCAT node slave measures the time difference between incoming and returning frame - timestamp-. With these timestamps the master can determine the propagation delay offset to the individual slave accurately. This mechanism ensures accurate synchronisation between devices with less than 1 μ s jitter.

Flexible topology

With two EtherCAT ports on all devices, no additional switches are required to create a linear network. EtherCAT junction slaves can be used to build tree and star topologies, which provides section segregation isolation.



One Software

Sysmac Studio for machine creators

The Sysmac Studio software suite programs and configures all Sysmac related hardware, including the NX/NJ Machine Automation Controller (MAC), G5 Servos, MX2 and RX Inverters, FQ-M Vision, NX I/O, NX Safety Controller, N-Smart sensors, and NA HMI. The Sysmac Studio Integrated Development Environment (IDE) provides a single interface for configuration, programming, simulation, and commissioning, all with a common variable database. This environment allows machine creators direct access to all elements of their system, eliminating all traditional data synchronization bottlenecks between control disciplines during development. This IDE also boasts unique features such as built-in 3D Simulation and Vision Sensor setup options, critical in cutting programming and debug time.

SQL server configuration

Simple setup and testing of log on to Microsoft and Oracle SQL servers.

Design and operability

Unified design environment is provided for programming, configuration and monitoring. It also offers intuitive navigation between control modes.

Configuration and monitoring for servo system

Parameter setting, monitoring and data trace for servo drive and inverter.

Motion control

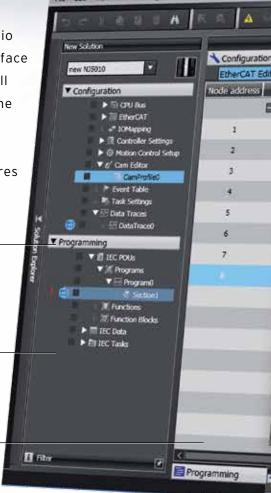
The graphical CAM editor allows quick implementation of complex motion profiles. CAM tables can be modified on the fly. A PLCopen Function Blocks for the Motion Control library are available to implement general purpose motion control.

Simulation

Motion trajectories in 3D can be pre-tested with advanced simulation of sequence and motion control. Simulation of single Function Blocks, POU's (Program Organization Unit) or the entire program can be performed. In addition all standard features such as Break & Step are available.

Synchronized data tracing

Easy system tuning thanks to integrated and synchronised data tracing of motion commands, position and speed feedback and I/O status and values.



Sysmac Studio

Programming

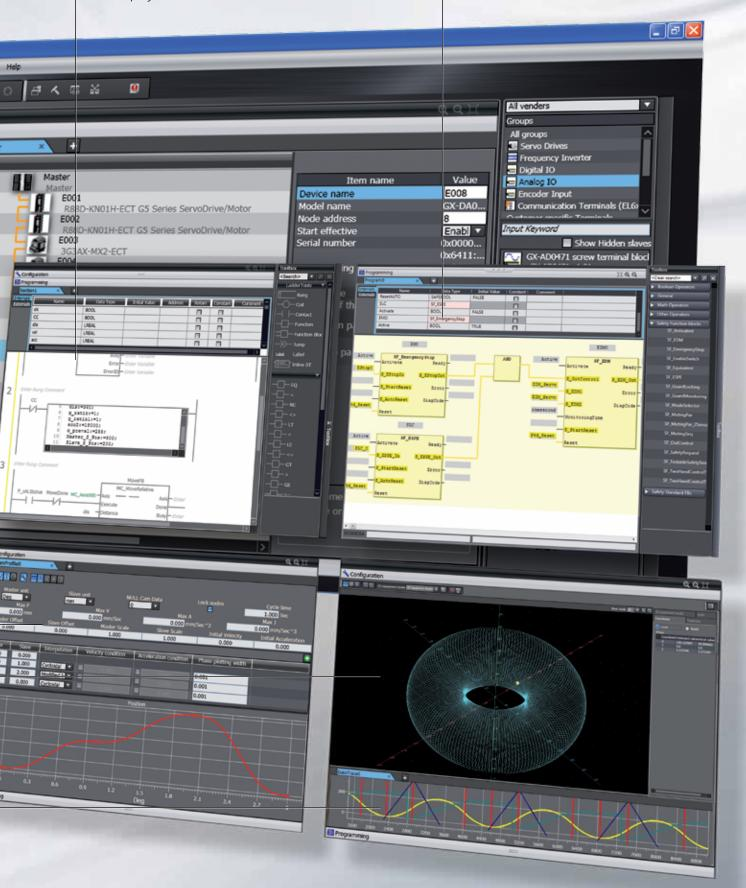
Multi-tasking and fully compliant to IEC 61131-3 standard. The program editor includes smart support functions such as syntax error check and distinct color segregation of variables and symbols. ST instructions can be directly written in Ladder programs thanks to in-line ST function.



Integrated safety programming

The Function Block Diagram editor includes 79 safety FB/FUN. Conforms to IEC 61131-3 standard programming and PLCopen Function Blocks for Safety*.





NX I/O

Speed and accuracy for machine performance

Based on an internal high-speed bus, the NX I/O can be controlled with microsecond accuracy and with nanosecond resolution. The I/O range consists of over 70 models including position interface, temperature inputs and integrated safety.



EtherCAT connectivity

- Distributed clock to ensure I/O response with less than 1 µs
- FailSafe over EtherCAT (FSoE)



EtherNet/IP Slave

- Slave device on any 3rd party master
- · Enables stand-alone NX Safety control





EtherCAT or EtherNet/IP coupler

- Up to 1024 byte input / 1024 byte output
- Automatic backup/restore of all I/O unit parameters*1

Digital I/O

- 4, 8 or 16 points
- Standard, high-speed and Time-Stamp*2 models

NX I/O Features

- Deterministic I/O response with nanosecond resolution*2
- Digital I/O: high-speed and time-stamp models
- Analog I/O: high performance models offer 10 μ s conversion time per channel and 1:30000 resolution
- Detachable terminal block with screwless cage clamps
- On/Offline configuration, simulation, and unified troubleshooting in the Sysmac Studio software

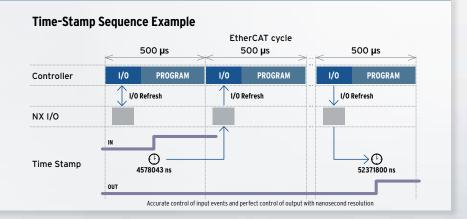


 High signal density; up to 16 I/O points in 12 mm width

NX Bus

The new NX Bus allows for fast and accurate machine control. This is accomplished due to:

- · EtherCAT distributed clock
- High-speed I/O synchronization*2
- I/O with Time-Stamp function*2 (accuracy < 1 µs)





Analog I/O

- +/-10V voltage and 4-20 mA current signals
- 2, 4 or 8 channels per input unit
- 2 or 4 channels per output unit
- Standard and highperformance models



Safety I/O

- Up to 8 safety input points per unit
- Free allocation of the Safety I/O units on the internal high speed bus.



Position Interface

- Encoder input units for connection of external axes to the Sysmac system
- Incremental and absolute encoder support
- Positioning control unit with pulse train output



Temperature

• Thermocouple or RTD inputs, 2 or 4 per unit

End Cover

• Included with coupler

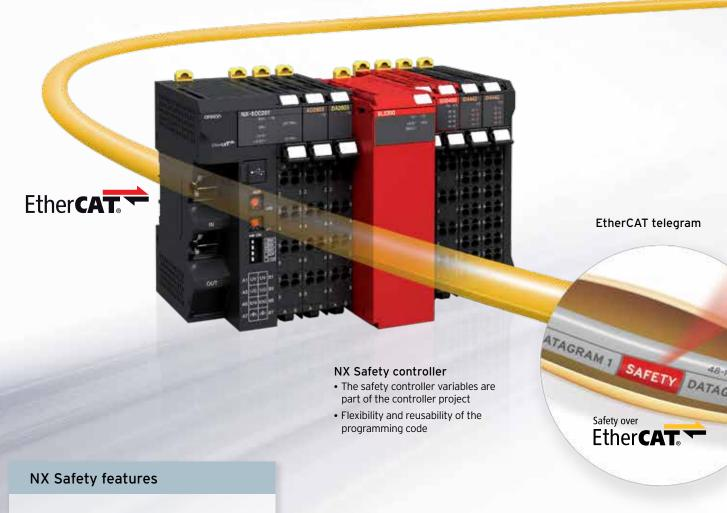
 Detachable terminal block with screwless cage clamps allows for easy pre-wiring, testing and system maintenance



NX Safety Control

Integrated safety into machine automation

The Sysmac Automation platform integrates a safety solution within our one connection and one software concept. One connection is realized though the use of FailSafe over EtherCAT -FSoE- protocol. The one software is the Sysmac Studio true Integrated Development Environment (IDE) for configuration, programming and maintenance. The NX safety system consists of safety controller and safety I/O units. Both the safety controller and safety I/O can be freely distributed in an I/O rack throughout the network, mixing them in any combination with standard NX I/O. The NX Safety Controller can be used stand-alone as an EtherNet/IP slave.



- The NX safety controller can be used stand-alone as an EtherNet/IP slave
- The safety controller meets PLe according to the ISO 13849-1 and SIL3 according to IEC 61508
- Flexible system architecture lets you freely mix safety controller and safety I/O units with standard NX I/O
- Integration in One software, Sysmac Studio
- Certified programs can be reused, which reduces the amount of verification work



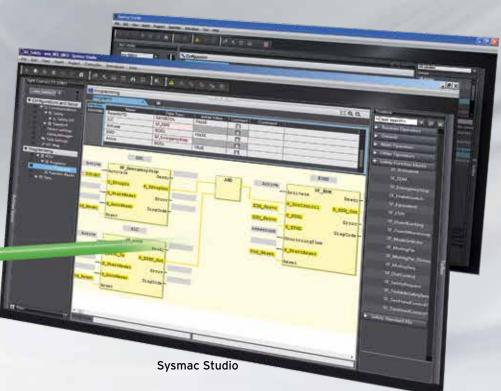
ISO 13849-1, PLe

- Integrated Development Environment in Sysmac Studio provides one common software for hardware configuration, programming and maintenance of the Sysmac platform
- 79 safety FB/FUN conforming to IEC 61131-3 standard programming
- PLCopen Function Blocks for safety*

EtherNet/IP



NX/NJ Controller



FailSafe over EtherCAT frame

CDM Safe data CRC_O Safe data CRC_1 ... Conn ID



• I/O data monitoring in the controller project

Visualization

The NA series human machine interface (HMI) provides direct access and visualization into the entire Sysmac platform solution. Programmed within the same software as the rest of the solution allows users to create intuitive visually expressive interfaces with no integration effort. Built-in troubleshooting capabilities minimize downtime, while VB.Net allows users to customize with infinite possibilities.

One Project

- Save controller and HMI to a single file
- Complete machine revision control
- Common environment work-flow
- Configure individual users with multiple access levels

One Tag Database

Share NJ Controller Variables (Tags) in the machine interface application using "Intelli sense"



Multimedia Display

Present machine system data clearly and effectively using rich media, including PDF, video, and other user files like Microsoft® Word and Excel.

Intuitive Environment

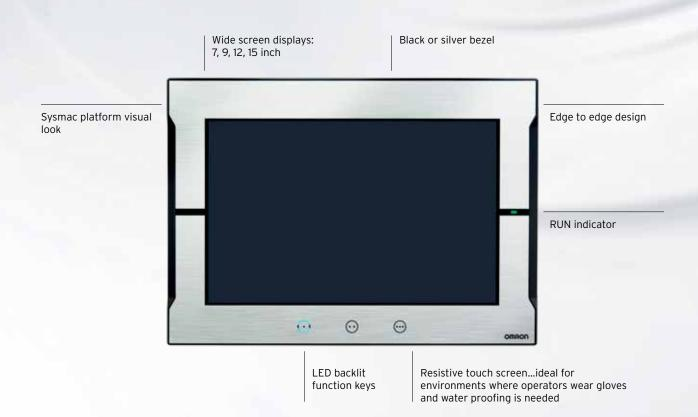
- Object centric properties, animations, events and actions
- Page Editor for object hierarchy
- Rotate, resize, and align

Complete System Simulation

- Integrated simulation of logic, motion, and visualization
- No hardware required for development

Flexible Customization

- VB.NET scripting for advanced function
- Intelligent Application Gadget (IAG) Libraries for code reuse





- 1 USB slave (Tool port)
- 2 2x USB
- 3 1 Serial*
- * NA system version 1.00 supports the serial port using VB.NET code.

- 2 Ethernet ports, one for factory one for office network
- SD Card slot
- 6 24V DC

G5 Servo System

At the heart of every great machine

Great machines are born from a perfect match between control and mechanics. G5 gives you that extra edge to build more accurate, faster, smaller and safer machines.



EtherCAT connectivity

- Compliant with CoE -CiA402 Drive profile-
- Cyclic Synchronous Position, Velocity and Torque modes
- Embedded Gear Ratio, Homing and Profile Position mode
- Distributed clock to ensure high precision synchronisation (< 1 us)



Safety conformance

- PL-d according ISO13849-1
- STO: IEC61800-5-2
- SIL2 according to EN61508

G5 servo system features

- Compact size servo drives with EtherCAT connectivity built-in
- High-response frequency of 2 kHz
- Load vibration suppression and dual feedback control
- Embedded Safety conforming ISO13849-1 Performance Level d
- Advanced tuning algorithms (Anti-vibration function, torque feedforward, disturbance observer)
- · Wide range of servo motors
- Voltage 120, 230 and 460 VAC
- Power from 50 W to 15 KW





Improved rotary motors

- Low cogging torque servo motors
- High accuracy provided by 20 bit encoder
- IP67 for all motors and connectors
- Large range of motors from 0.16 Nm up to 96 Nm nominal torque (224 Nm peak)



High Speed Linear Motors

- Iron-core & Iron-less components
- Stand alone external axis
- 3 & 4 axis gantry systems
- Up to 5 ms max speed with 1µ repeatability



MX2 V1 and RX V1 Inverter

Fast response inverter for Machine Control

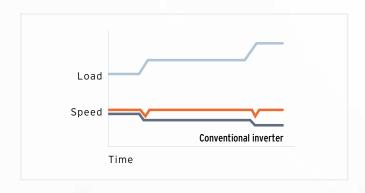
Thanks to its advanced design and algorithms, the MX2 inverter provides smooth control down to near zero speed, plus precise operation for cyclic operations and torque control capability in open loop. The RX series combines high performance, application functionality and customization to match the precise requirements. Both, the MX2 and RX inverter series are fully integrated within the Omron Sysmac Studio software.

Torque control in open loop

• Ideal for low to medium torque applications

Quick response to load fluctuation

Stable control without decreasing machine speed improves quality and productivity





MX2 V1



MX2 V1 features

- Power range up to 15 kW
- Torque control in open loop, ideal for low to medium torque applications
- \bullet 200% starting torque near stand-still operation (0.5 Hz)
- Double rating VT 120%/1 min and CT 150%/1 min
- IM and PM motor control
- Indexer functionality
- Drive Programming
- 24 VDC backup supply for control board and communications
- Built-in application functionality (i.e Brake control)
- · PID for process control



200% starting torque

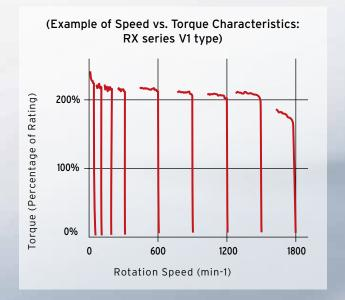
- Near stand-still operation
- High starting torque in open loop
- Control of fast cyclic loads



Ether CAT.

RX V1 features

- Power range up to 132 kW
- Sensor-less and closed-loop vector control
- High starting torque in open-loop (200% at 0.3 Hz)
- Full torque at O Hz in closed-loop
- Dual rated VT 120%/1 min and CT 150%/1 min
- Indexer functionality
- Drive Programming
- Built-in application functionality (i.e ELS Electronic Line Shaft)



FQ-M Vision Sensor

Designed for object tracking

The FQ-M series is a vision sensor designed specifically for pick and place applications. It comes with EtherCAT embedded and can be configured and monitored from Sysmac Studio software. The FQ-M series is compact, fast and includes an incremental encoder input for easy tracking and calibration.



Connectivity

- EtherCAT port for object tracking
- Ethernet port for advanced configuration and monitoring
- Encoder input for accurate "on the fly tracking" and easy calibration
- Automatic strobe timing control


Performance

- Up to 5000 pieces per minute with 360 degree rotation
- Stable and robust detection under changeable environmental conditions



FQ-M features

- Made specifically for tracking applications
- Designed to work within Sysmac integrated automation with embedded EtherCAT and integrated software tool
- Smart camera with EtherCAT: camera, image processing and connectivity in one
- Vision sensor with encoder input for tracking function
- Calibration function of the complete system
- Can inspect a wide range of objects
- Sysmac Studio software for vision system operation and setting



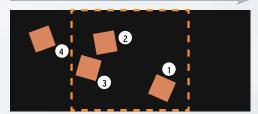
Design

- Camera and image processing in one
- Standard C-mount lenses; choose the field of view and focus distance you need
- Variety of industrial connector types (angled, straight) for correct mounting

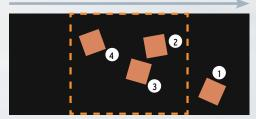
One Software

- Fully integrated within Sysmac Studio
- Intuitive and icon driven set-up and configuration
- Trending and logging function

- » The assisted calibration procedure simplifies the overall system set-up.
- » Objects that overlap within more than one field of view are segregated and its data is ignored.



First shot: The position and orientation data of pieces 1, 2 and 3 are sent to the controller.



Second shot: Only the position and orientation data of piece 4 are sent to the controller.

FH Vision System

Machine vision tailored for pick & place

The FH Vision System is optimized to detect the position and orientation of any object at high speed and with high accuracy. This provides a new generation of image processing technologies within an intuitive user interface optimized for positioning applications. The built-in EtherCAT communications enable reliable and easy networking with motion control, increasing the overall machine performance.





Stable measurements under changing conditions

- Differences of the work piece
- · Dust and dirt
- · Changing ambient environment

Alignment and quality inspection in one system

- Inspection of scratches and defects
- Detection of dirty or overlapping objects
- Edge and corner breakage inspection
- Automatic calibration for robots, XY, and UVW stages

Shape based object positioning:

- Separation of attached objects
- Detection of partially hidden objects
- Compensation for rounded or broken edges







EtherCAT



Flexible camera installation

- · Use different fields of vision
- · Install at any angle

Features


- Easy and guided setup using the Application Wizard
- · Simple auto-calibration with the picker
- High-speed cameras and positioning algorithm
- Simultaneous quality inspection
- EtherCAT connectivity built in
- NPN / PNP output in one controller

ZW Measurement Sensor

Ultra-compact, Lightweight sensor measures any material

The ZW confocal fiber displacement sensor delivers stable, non-contact in-line measurements of height, thickness and other dimensions. It solves the problems of traditional laser triangulation sensors: deviation between different material with inclination tolerance. The compact sensing head has no electronic parts to eliminate problems of installation space and mutual interference, electrical/magnetic noise, temperature rise and mechanical positioning. The EtherCAT interfaces integrates height and position coordinates for profile mapping.

- Ultra-compact sensing head: 24x24mm weighs only 105g
- High flexibility fiber optic cable from sensor to controller up to 32m
- Mount sensing head one time no need to re-tune for changing materials
- Separate amplifier provides white LED light source, spectroscope and processor to convert reflected color light to distance
- Stable measurements for any material glass, stainless steel, mirror, white ceramic and PCB substrates





An LED is used in place of a laser for the light source to eliminate the need for safety measures.

Electric circuits and the light source are contained in the Controller.



N-Smart Sensors


Customized Sensor Arrays on EtherCAT

The Sysmac family includes Omron's advanced N-Smart sensor solution. The N-Smart sensors are building blocks to a fully customizable Fiber and Laser sensor array that fits any application and communicates seamlessly to your machine controller over EtherCAT. The N-Smart solution is simple and dependable, ideal for high-speed workpieces and high-precision position feedback control. Onsite maintenance is improved with clearly readable high-contrast displays on each sensor. Setup without software using built-in push buttons.



Features


- Ultra-easy Advanced Smart Tuning with the push of a button
- More dependable detection of high-speed targets
- Predictive Maintenance to reduce downtime
- Highly visible white LED display, an industry first
- E3NX-FA has 1.5x the sensing distance of conventional amplifiers





More Dependable Detection of High-speed Workpieces

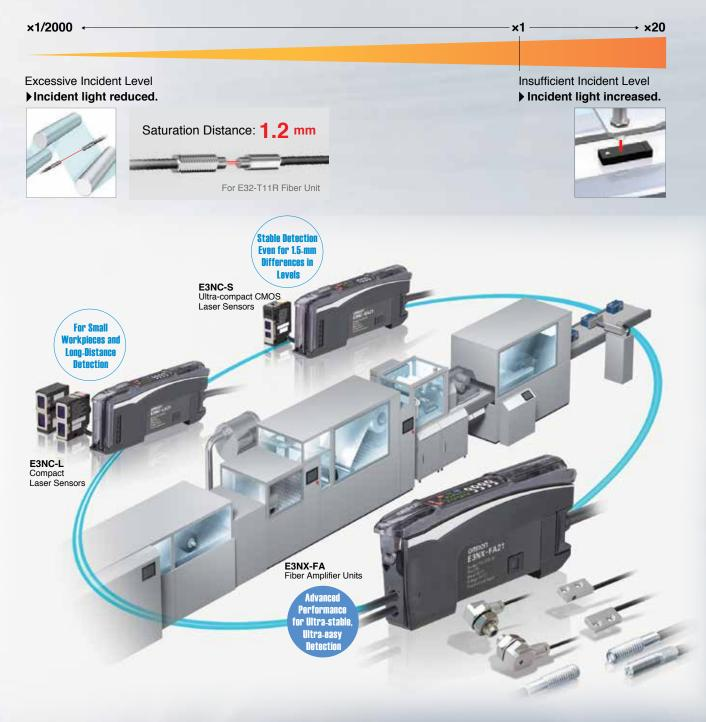
The N-Smart solution enables super high-speed $30 \mu s$ response time. This allows for more stable detection of faster workpieces than with conventional models.*2



*1. Model with 1 output: 30 μ s, model with 2 outputs: 32 μ s.

*2. E3X-HD.

Increased dynamic range for improved detection stability



Semiconductor communications

Cost-effective

The NJ series SECS/GEM CPU Unit integrates machine control and host communications, reducing time, cost, and complexity.

Simple connection

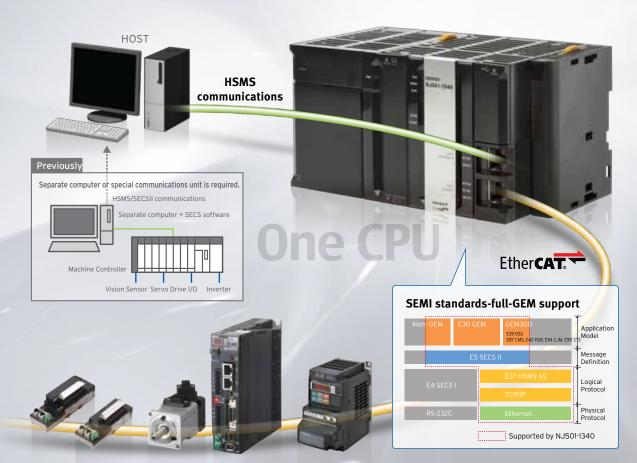
No separate computer, special communications Unit or software required

Save space in equipment

Direct connection of CPU Unit to host

No annual support contract

Reducing running costs



Easy Design

User-friendly SECS/GEM Configurator facilitates project design.

Programming with variables

No need to specify memory addresses

One CPU Unit

No communications between separate computer and machine controller required

Quick SECS/GEM setting

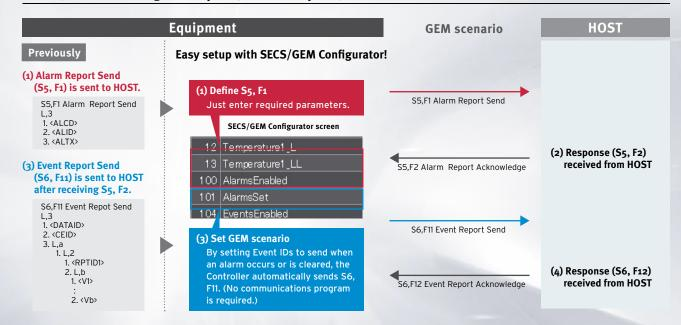
Easy setting with SECS/GEM Configurator



SECS/GEM Configurator screen

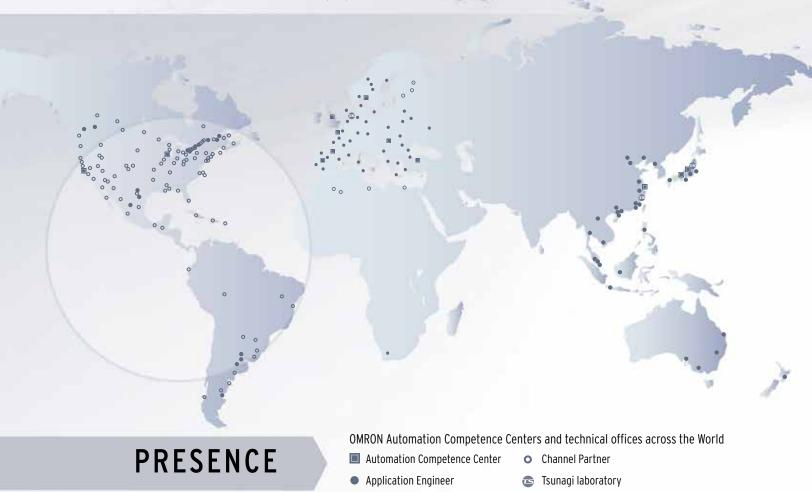


SECS/GEM Setting Example (Alarm Report)





Service and Support



COMPETENCE

OMRON

Design



Our wide network of machine automation specialists will help you select the right automation architecture and products to meet your requirements.

Proof of concept



As your project matures, make use of our Automation Centers to test and catch-up with technology trends in motion, robotics, networking, safety, quality control, etc. Make use of our Tsunagi (connectivity) laboratory to interface, test and validate your complete system with our new machine network (EtherCat) and factory network (EtherNet/IP).

We will assign a dedicated application engineer to assist with initial programming and proof testing of the critical aspects of your automation system. Our application engineers have in-depth expertise in and knowledge of networks, PLCs, motion, safety and HMIs when applied to machine automation.



CONFIDENCE

ASSURANCE

Development



As your development begins, our Customer Service support ensures accurate ordering and delivery coordination, offering you peace of mind.

Commissioning



Our worldwide service and support network makes the export of your product simple. All our products are global products, meeting global standards — CE, cULus, NK, LR. We will support you on-site with your customer anywhere in the world.

Serial production



Our support extends to a comprehensive set of post-sale support services, including:

- · Commissioning/Startup
- Field maintenance & troubleshooting
- Telephone technical support Free
- Warranty repair
- Replacement parts
- Training
- Product operation/automation optimization



OMRON AUTOMATION AND SAFETY • THE AMERICAS HEADQUARTERS • Chicago, IL USA • 847.843.7900 • 800.556.6766 • www.omron247.com

OMRON CANADA, INC. • HEAD OFFICE

Toronto, ON, Canada • 416.286.6465 • 866.986.6766 • www.omron247.com

OMRON ELECTRONICS DE MEXICO • HEAD OFFICE

México DF • 52.55.59.01.43.00 • 01-800-226-6766 • mela@omron.com

OMRON ELECTRONICS DE MEXICO • SALES OFFICE

Apodaca, N.L. • 52.81.11.56.99.20 • 01-800-226-6766 • mela@omron.com

OMRON ELETRÔNICA DO BRASIL LTDA • HEAD OFFICE

São Paulo, SP, Brasil • 55.11.2101.6300 • www.omron.com.br

OMRON ARGENTINA • SALES OFFICE

Cono Sur • 54.11.4783.5300

OMRON CHILE • SALES OFFICE

Santiago • 56.9.9917.3920

OTHER OMRON LATIN AMERICA SALES

54.11.4783.5300

OMRON EUROPE B.V. • Wegalaan 67-69, NL-2132 JD, Hoofddorp, The Netherlands. • +31 (0) 23 568 13 00 • www.industrial.omron.eu

Authorized Distributor:

Automation Control Systems

- Machine Automation Controllers (MAC) Programmable Controllers (PLC)
- Operator interfaces (HMI) Distributed I/O Software

Drives & Motion Controls

• Servo & AC Drives • Motion Controllers & Encoders

Temperature & Process Controllers

• Single and Multi-loop Controllers

Sensors & Vision

- Proximity Sensors Photoelectric Sensors Fiber-Optic Sensors
- Amplified Photomicrosensors Measurement Sensors
- Ultrasonic Sensors Vision Sensors

Industrial Components

- RFID/Code Readers Relays Pushbuttons & Indicators
- Limit and Basic Switches Timers Counters Metering Devices
- Power Supplies

Safety

• Laser Scanners • Safety Mats • Edges and Bumpers • Programmable Safety Controllers • Light Curtains • Safety Relays • Safety Interlock Switches

R33I-E-05

Note: Specifications are subject to change.

© 2015 Omron Electronics LLC

Printed in U.S.A.